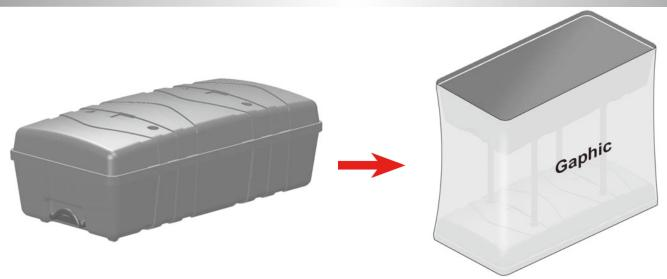
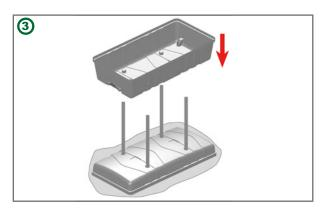
## **Smart Case To Install**



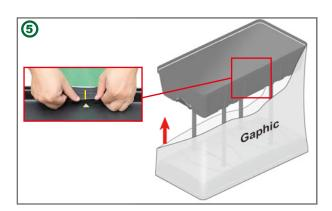
## HOW TO INSTALL



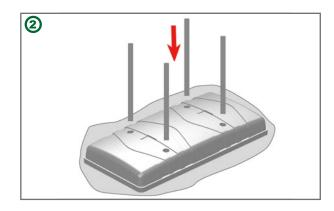
Unfasten packing string, take apart the shipping case, take out the vertical pipes.



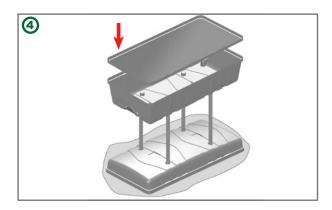
Install body of case well with vertical pipes.




Set up grpahic upgrade,pay attention that mark line in graphic should match with the triangle mark in the talbe top.



Put the cap of case in the middle of graphic and install vertical pipes.



Put the table top in the case.



Finish installment.